PowerTech 4045TFM Diesel Engine

Marine Generator Drive Engine Specifications





4045TFM shown

Certifications

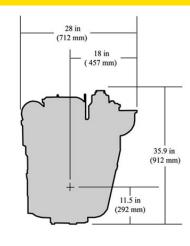
China Classification Society

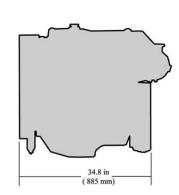
Det Norske Veritas

EPA Tier 2

IMO MARPOL Annex VI

Dimensions





General data

Model	4045TFM75
Number of cylinders	4
Displacement - L (cu in)	4.5 (275)
Bore and Stroke mm (in)	106.5 x 127 (4.19 x 5.00)
Compression Ratio	17.6:1
Engine Type	In-line, 4- Cycle
Aspiration	Turbocharged

Length - mm (in)	885 (34.8)	
Width - mm (in)	712 (28.0)	
Height, Centerline to Top mm. (in)	620 (24.4)	
Height, Centerline to Bottom mm. (in)	292 (11.5)	
Weight, dry kg (lb)	462 (1019)	
Maximum Installed Angle	Front Up – degrees	12
	Front Down - degrees	0

Features and benefits

Watercooled Exhaust Manifold

- Cooler and quieter environment for vessel and crew
- Reduced external connections eliminates hoses and fittings that can leak or break

Replaceable wet-type cylinder liners

- Hardened and precision machined for long life
- Rebuild to original specifications

Internal Balancers

- Low noise and vibration for crew comfort

Corrosion Resistant Components

- Provides engine protection from the effects of seawater

Either-side Service

- Oil fill and dipstick combinations
- Remote oil filter for easier service access

Heat Exchanger or Keel Cooled

- Integrated expansion tank, heat exchanger and exhaust manifold reduce chances of leaks
- Keel cooler options provide application flexibility

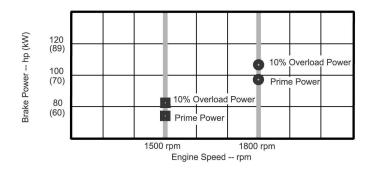
High Torque and Low Rated RPM

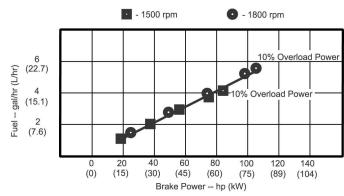
- Excellent vessel control and maneuvering
- Lower rated rpm limits vibration and noise for better crew comfort

Fuel System

- Electronically controlled rotar y fuel injection pump with variable timing resulting in excellent fuel economy and excellent performance
- Self diagnostics and protection

Performance curve





System data	1800 rpm	1500 rpm	
Air system			
Engine air flow - m 3 /min (ft 3 /min)	5.2 (183.6)	3.5 (123.6)	
Exhaust system			
Dry - mm (in)	65 (2.6)	65 (2.6)	
Wet - mm (in)	75 (3.0)	75 (3.0)	
Cooling system			
Coolant flow - L/min (gal/min)	125 (33.0)	116 (30.6)	
Sea water system			
Pump flow - L/min (gal/min)	84 (22.2)	70 (18.5)	
Fuel system			
Governor type	Electronic	Electronic	
Governor regulation - %	7-10	7-10	
Total fuel flow - L/hr (gal/hr)	113 (29.9)	109 (28.8)	

Performance data	1800 rpm	1500 rpm
10% overload engine Power - kW (hp)	80 (107.3)	61 (81.8)
Prime engine power - kW (hp)	73 (97.9)	56 (75.1)
Low idle speed - rpm	1150	1150
BMEP - kPa (psi)	1071 (155)	980 (142)

Performance data						
11- (Keel cooled		Calculated gen-set rating	
Hz (rpm) Generator efficiency	(no fan)		Power factor	kW	kVA	
50 (1500)	88-92			0.8	48-51	60-64
60 (1800)	88-92			0.8	64-67	80-84

PO Box 5100 Waterloo, IA 50704-5100 Phone: 1-800-533-6446 Fax: 319.292.5075 La Foulonnerie - B.P. 11.13 45401 Fleury les Aubrais Cedex France

Phone: 33.2.38.82.61.19 Fax: 33.2.38.82.60.00 All values at rated speed and power with standard options unless otherwise noted. Specifications and design subject to change without notice.